Overdose Fatality for Riverside County Residents January - October 2022/2023 Preliminary Data



Total Deaths - January - December 2022 889

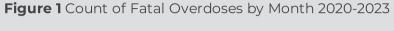
Total Deaths January-October 2023

665

Median Age - January -December 2022 46

Median Age -2023

47



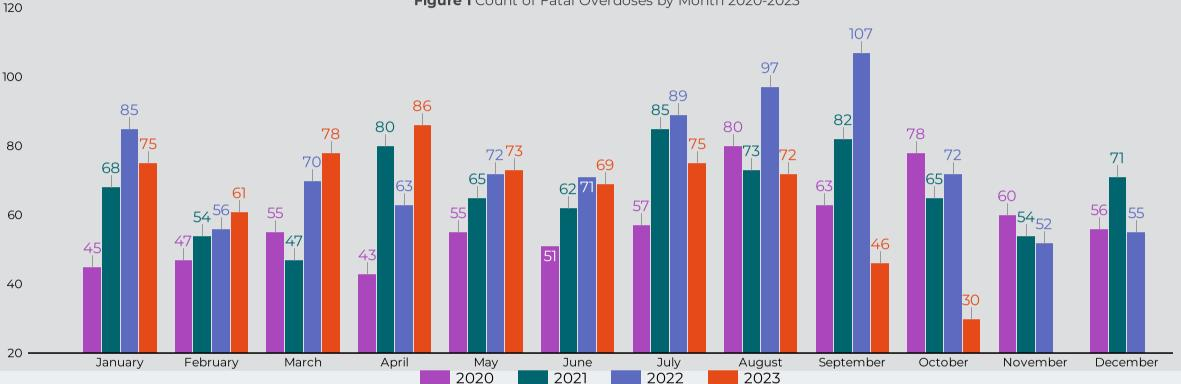


Figure 2: Count of Fatal Overdoses by Drug Class *



*The drug categories are not mutually exclusive with the exception of other (overdoses that did not involve any other drug category)

Table 1: Place of Injury 2023

Place of Injury	Count (Total)	Count (Excluding People Experiencing Homelessness)
RESIDENCE	370	343
OUTDOOR	109	45
HOTEL/MOTEL	26	18
VEHICLE	12	6
OTHER	26	16
UNKNOWN	122	77

Residence: Includes decedent residence, family, friends, or any type of residence.

Values are for decedents who reside in Riverside County, place of death could have occurred in or outside of county.

Overdose Fatality for Riverside County Residents January - October 2022/2023 Preliminary Data



Table 2: Drug type by Month (November 1, 2022- September 30,2023)

Month and Year 🔺	All Drug	Any Opioid (no fentanyl)	Fentanyl	Heroin	Methamphetamine	Cocaine	Benzodiazepines
November,2022	52	4	34	2	35	9	9
December,2022	55	7	33	1	35	7	7
January,2023	75	5	46	1	50	7	9
February,2023	61	7	40	4	39	5	5
March,2023	78	7	50	4	53	4	11
April,2023	86	10	58	5	57	16	4
May,2023	73	11	47	3	47	5	9
June,2023	69	9	48	5	43	5	9
July,2023	75	9	44	3	54	7	10
August,2023	72	7	44	3	45	7	7
September,2023	46	0	32	0	29	4	3

Figure 3: Methamphetamine and Fentanyl Combination Overdose Deaths by Year

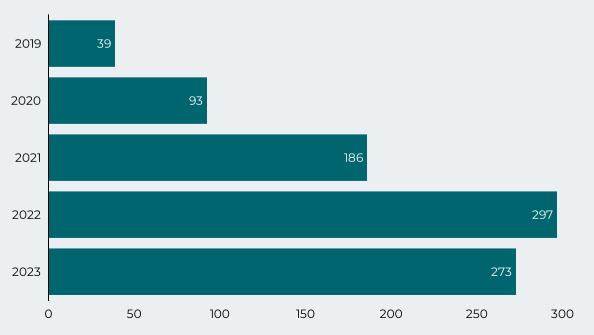


Figure 4: Xylazine Related Overdose Deaths by Year



^{*} Xylazine counts include both occurrent and resident overdose deaths.

** Starting July 2023, all toxicology that tests positive of fentanyl is also tested for xylazine

Overdose Fatality for Riverside County Residents January - October 2022/2023 Preliminary Data



Figure 6: Count of Fatal Overdoses by Race / Ethnicity Figure 5: Count of Fatal Overdoses by Age American Indian or Alaska Native <10 Asian 10-14 Black or African 15-24 American 43 300 324 Hispanic or LatinX 25-44 322 Multiple Race 45-64 Native Hawaiian or 65-74 58 Other Pacific Islander 374 75+ White 50 100 150 200 250 300 350 50 100 200 250 300 350 400 150 2022 2023 2022 2023

Figure 7: Fatal Overdoses by Gender 2023

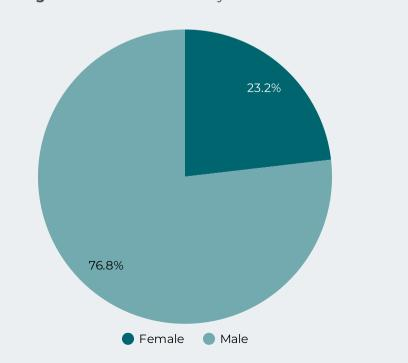


Figure 8: Overdose Deaths by Region

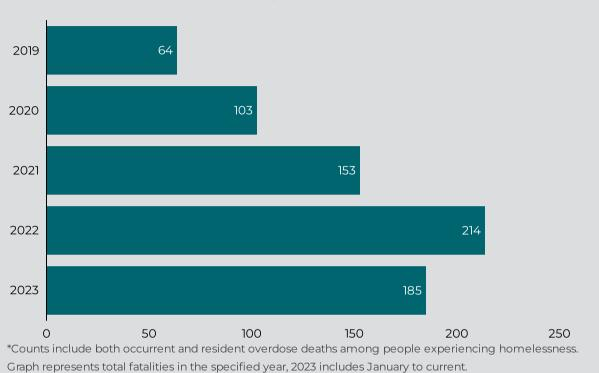


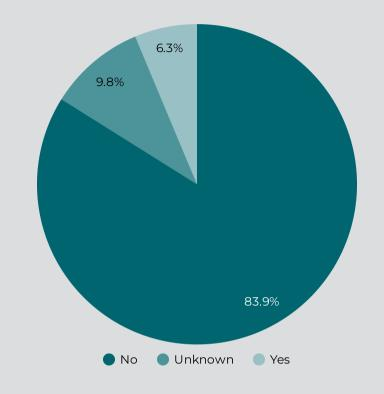
Overdose Fatality for Riverside County Residents January - October 2023 Preliminary Data

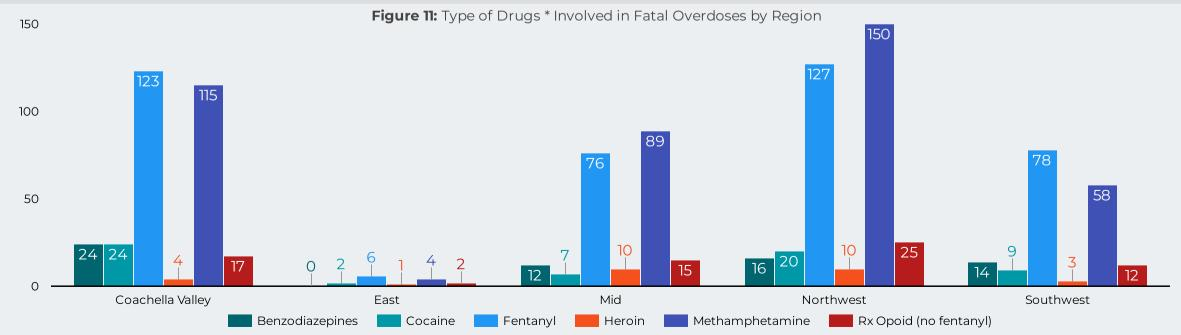


Figure 9: Count Overdose Deaths* among People Experiencing Homelessness by Year

Figure 10: Overdose Deaths with Evidence of Injection Drug Use







^{*}The drug categories are not mutually exclusive.

^{**} A key for all the regions is found on the last page of the report.

Overdose Fatality for Riverside County Residents January - October 2023 Preliminary Data



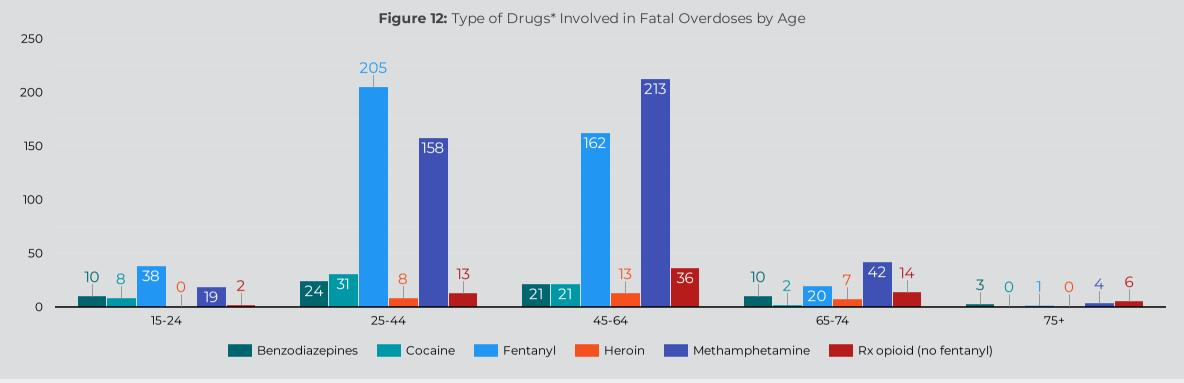
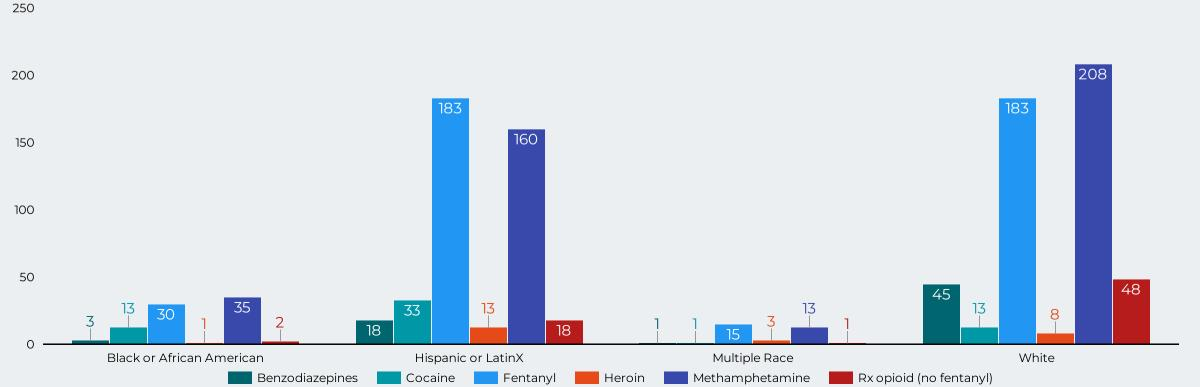


Figure 13: Fatal Overdoses by Race / Ethnicity and Drug Type *



Riverside County Residents Emergency Department Preliminary Data

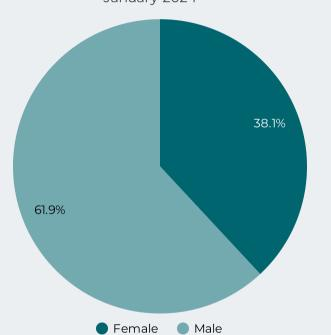


Drug Related ED Visits During the Year - January 2024 $352 \,$

Opioid-Related ED Visits During the Year-January 2024

Figure 14: Drug-Related Emergency Department Visits (All Drugs) by Gender January 2024





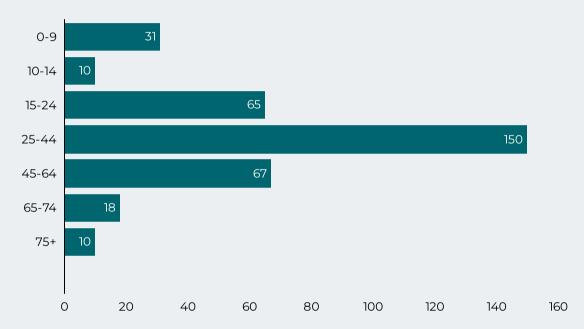
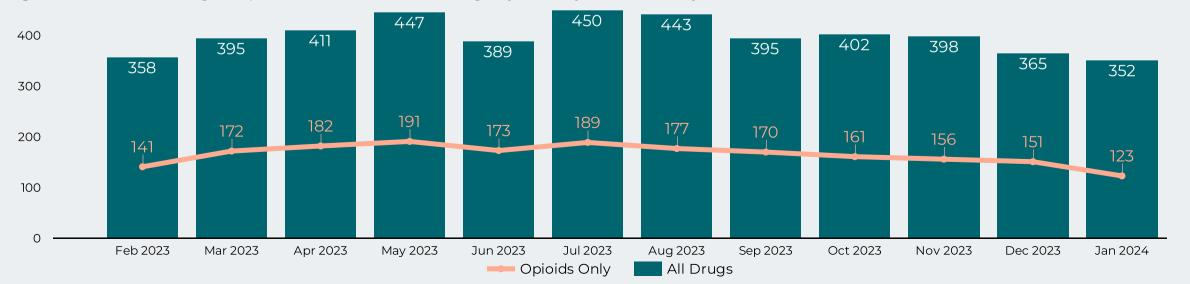


Figure 16: Count of All Drug VS Opioid-Related Visits To the Emergency February 1, 2023 - January 31, 2023



^{*}Counts of Fentanyl related-use are also included in opioids counts.

Riverside County Region Key



Coronita Northwest Coronita Northwest Eastvale Northwest EI Cerrito Northwest EI Sobrante Northwest Good Hope Northwest Home Gardens Northwest Jurupa Valley Northwest Lake Mathews Northwest March ARB Northwest Mead Valley Northwest Moreno Valley Northwest Northwest Norco Northwest Nuevo Northwest Riverside Northwest Romoland Northwest Temescal Valley Northwest Northwest Northwest Northwest Northwest Northwest	NAME	Region
Eastvale Northwest El Cerrito Northwest El Sobrante Northwest Good Hope Northwest Home Gardens Northwest Jurupa Valley Northwest Lake Mathews Northwest Lakeview Northwest March ARB Northwest Mead Valley Northwest Moreno Valley Northwest Northwest Norco Northwest Nuevo Northwest Riverside Northwest Romoland Northwest Temescal Valley Northwest	Corona	Northwest
El Cerrito Northwest El Sobrante Northwest Good Hope Northwest Home Gardens Northwest Jurupa Valley Northwest Lake Mathews Northwest Lakeview Northwest March ARB Northwest Mead Valley Northwest Moreno Valley Northwest Norco Northwest Nuevo Northwest Riverside Northwest Romoland Northwest Temescal Valley Northwest	Coronita	Northwest
El Sobrante Northwest Good Hope Northwest Home Gardens Northwest Jurupa Valley Northwest Lake Mathews Northwest Lakeview Northwest March ARB Northwest Mead Valley Northwest Northwest Norco Northwest Nuevo Northwest Riverside Northwest Romoland Northwest Temescal Valley Northwest	Eastvale	Northwest
Good Hope Northwest Home Gardens Northwest Jurupa Valley Northwest Lake Mathews Northwest Lakeview Northwest March ARB Northwest Mead Valley Northwest Moreno Valley Northwest Norco Northwest Nuevo Northwest Perris Northwest Riverside Northwest Romoland Northwest Temescal Valley Northwest	El Cerrito	Northwest
Home Gardens Jurupa Valley Northwest Lake Mathews Northwest Lakeview Northwest March ARB Northwest Mead Valley Northwest Noreo Northwest Nuevo Northwest Riverside Romoland Northwest	El Sobrante	Northwest
Jurupa Valley Lake Mathews Northwest Lakeview March ARB Morthwest Mead Valley Moreno Valley Northwest Norco Northwest Nuevo Northwest Perris Riverside Romoland Northwest Temescal Valley Northwest Northwest Northwest Northwest Northwest	Good Hope	Northwest
Lake Mathews Northwest Lakeview Northwest March ARB Northwest Mead Valley Northwest Moreno Valley Northwest Norco Northwest Nuevo Northwest Perris Northwest Riverside Northwest Romoland Northwest Temescal Valley Northwest	Home Gardens	Northwest
Lakeview Northwest March ARB Northwest Mead Valley Northwest Moreno Valley Northwest Norco Northwest Nuevo Northwest Perris Northwest Riverside Northwest Romoland Northwest Temescal Valley Northwest	Jurupa Valley	Northwest
March ARB Northwest Mead Valley Northwest Moreno Valley Northwest Norco Northwest Nuevo Northwest Perris Northwest Riverside Northwest Romoland Northwest Temescal Valley Northwest	Lake Mathews	Northwest
Mead Valley Moreno Valley Northwest Norco Northwest Nuevo Northwest Perris Northwest Riverside Romoland Northwest Temescal Valley Northwest Northwest	Lakeview	Northwest
Moreno Valley Norco Northwest Nuevo Northwest Perris Northwest Riverside Romoland Northwest Temescal Valley Northwest Northwest	March ARB	Northwest
Norco Northwest Nuevo Northwest Perris Northwest Riverside Northwest Romoland Northwest Temescal Valley Northwest	Mead Valley	Northwest
Nuevo Northwest Perris Northwest Riverside Northwest Romoland Northwest Temescal Valley Northwest	Moreno Valley	Northwest
Perris Northwest Riverside Northwest Romoland Northwest Temescal Valley Northwest	Norco	Northwest
Riverside Northwest Romoland Northwest Temescal Valley Northwest	Nuevo	Northwest
Romoland Northwest Temescal Valley Northwest	Perris	Northwest
Temescal Valley Northwest	Riverside	Northwest
	Romoland	Northwest
Woodcrest Northwest	Temescal Valley	Northwest
11010111111000	Woodcrest	Northwest
Canyon Lake Southwest	Canyon Lake	Southwest
French Valley Southwest	French Valley	Southwest
Lake Elsinore Southwest	Lake Elsinore	Southwest
Lakeland Village Southwest	Lakeland Village	Southwest
Meadowbrook Southwest	Meadowbrook	Southwest

NAME	Region
Menifee	Southwest
Murrieta	Southwest
Temecula	Southwest
Warm Springs	Southwest
Wildomar	Southwest
Aguanga	Mid
Anza	Mid
Banning	Mid
Beaumont	Mid
Cabazon	Mid
Calimesa	Mid
Cherry Valley	Mid
East Hemet	Mid
Green Acres	Mid
Hemet	Mid
Homeland	Mid
Idyllwild-Pine Cove	Mid
Lake Riverside	Mid
Mountain Center	Mid
San Jacinto	Mid
Valle Vista	Mid
Winchester	Mid
Bermuda Dunes	Coachella Valley
Cathedral City	Coachella Valley
Coachella	Coachella Valley

NAME	Region
Desert Edge	Coachella Valley
Desert Hot Springs	Coachella Valley
Desert Palms	Coachella Valley
Garnet	Coachella Valley
Indian Wells	Coachella Valley
Indio	Coachella Valley
Indio Hills	Coachella Valley
La Quinta	Coachella Valley
Mecca	Coachella Valley
North Shore	Coachella Valley
Oasis	Coachella Valley
Palm Desert	Coachella Valley
Palm Springs	Coachella Valley
Rancho Mirage	Coachella Valley
Sky Valley	Coachella Valley
Thermal	Coachella Valley
Thousand Palms	Coachella Valley
Vista Santa Rosa	Coachella Valley
Whitewater	Coachella Valley
Blythe	East
Desert Center	East
Mesa Verde	East
Ripley	East