Riverside County Overdose Fatality - People Experiencing Homelessness** January - December 2021/2022 Preliminary Data

OD Deaths: January December 2020

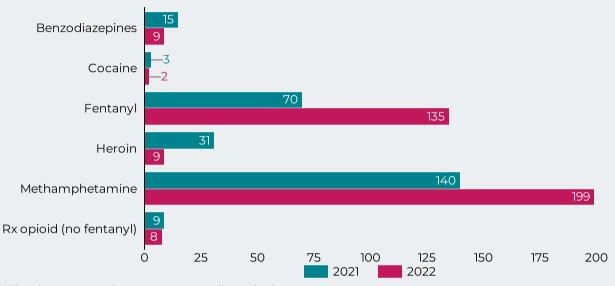
January - December 2021

103

Overdose Deaths:
January - December 2021

Overdose Deaths: Jan-December 2022 215

Figure 1: People Experiencing Homelessness- Count of Fatal Overdose by Drug Class*



*The drug categories are not mutually exclusive

Figure 3: Count of People Experiencing Homelessness- Related Fatal Overdoses by Age

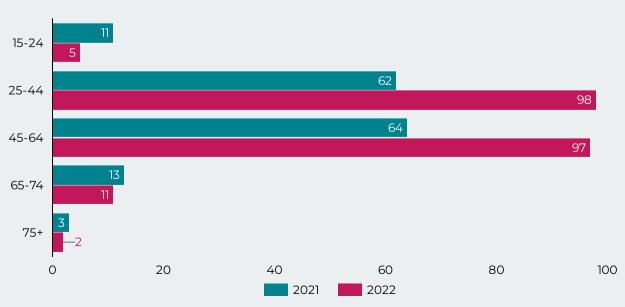


Figure 2: Count of People Experiencing Homelessness-Related Fatal Overdoses by Race and Ethnicity

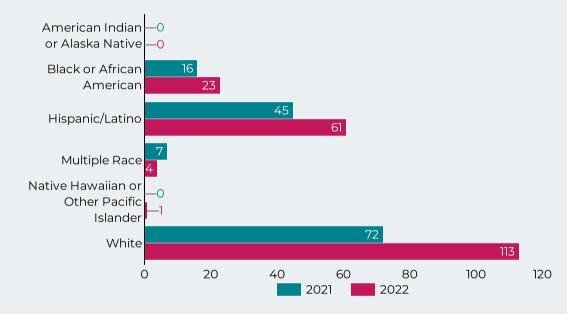
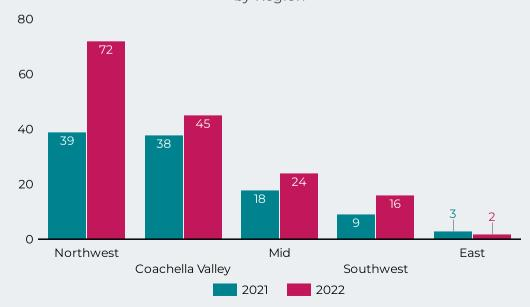


Figure 4: People Experiencing Homelessness-Related Overdose Deaths by Region



^{**}This report includes all overdose deaths, both residents and occurrent