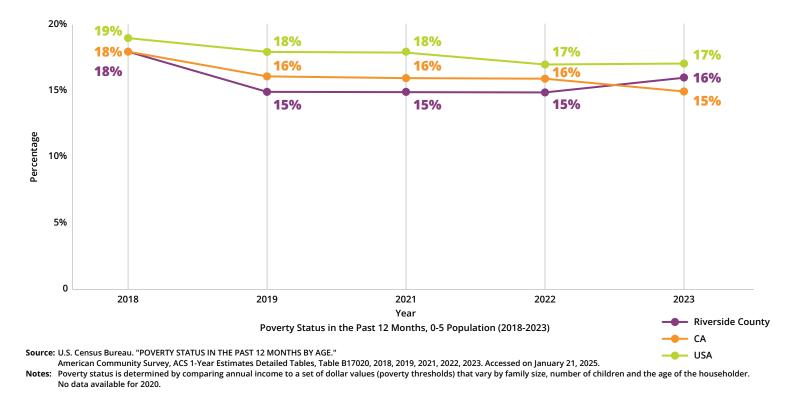
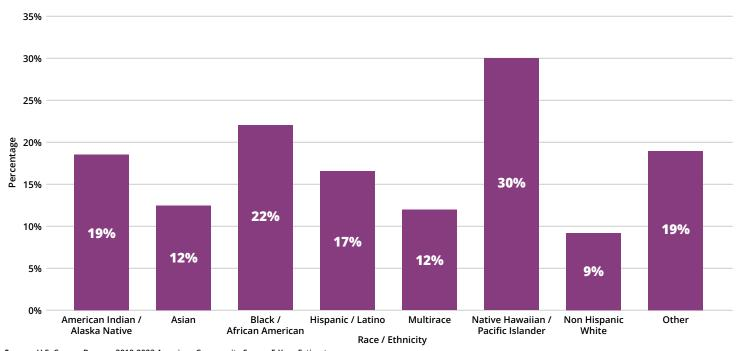
Riverside University HEALTH SYSTEM Public Health A Monthly Sample of Public Health Data

#### Poverty Status for Children Between the Ages 0-5 (2018-2023)

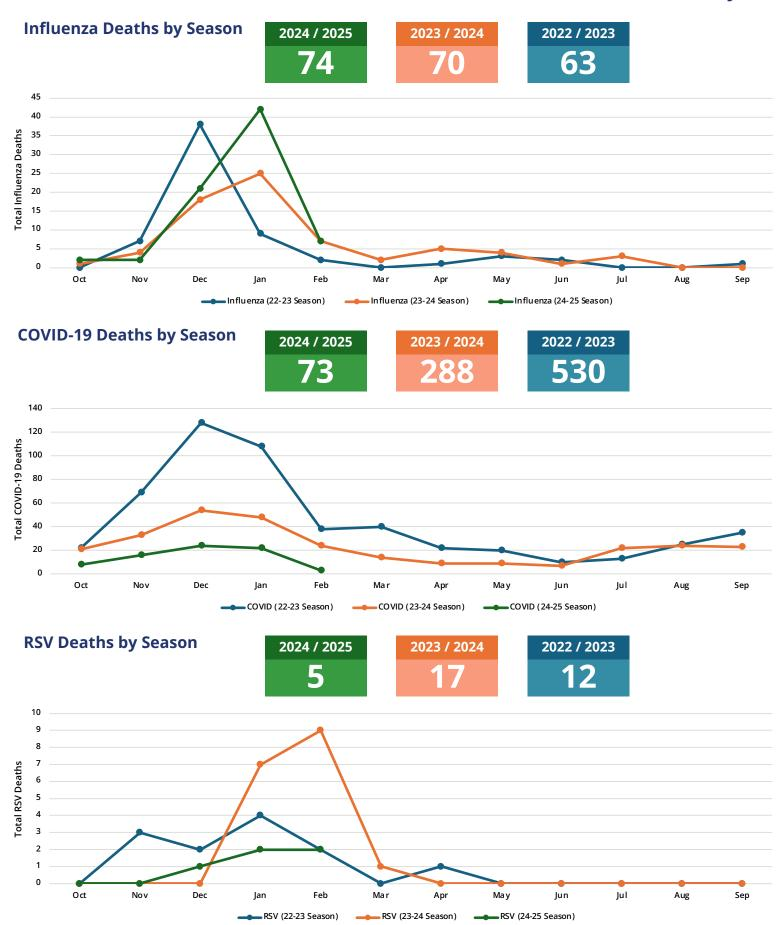


# Racial Disparities in Childhood Poverty: Native Hawaiian / Pacific Islander & Black Children Between Ages 0-5 Have the Highest Rates in Riverside County

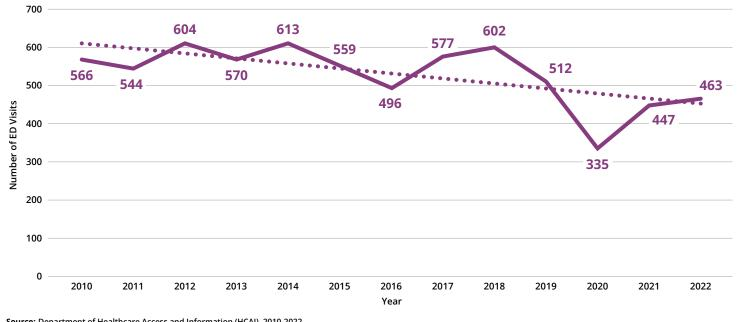


Source: U.S. Census Bureau, 2019-2023 American Community Survey 5-Year Estimates Notes: Poverty status is determined by comparing annual income to a set of dollar values (poverty thresholds) that vary by family size, number of children and the age of the householder.

## Influenza Deaths Exceed COVID-19 Deaths this Season in Riverside County



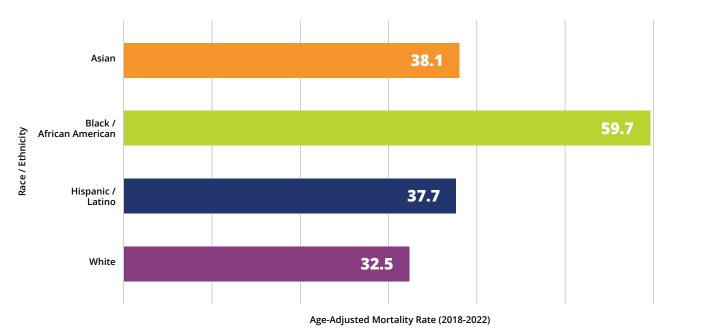
Source: California Reportable Disease Information Exchange (CalREDIE), 2020-2025; Data as of 2/20/25



### Riverside County Residents Injured in a Pedestrian Collision with a Motor Vehicle, 2010-2022

Source: Department of Healthcare Access and Information (HCAI), 2010-2022 Notes: Methods reflect methodology reflected in the State Injury Indicators Report, 2022

## Cerebrovasular Disease (Stroke) is a Leading Cause of Death in Riverside County, Disproportionally Affecting Residents that are Black / African American



Source: California Community Burden of Disease Engine. https://skylab.cdph.ca.gov/communityBurden/

Source: Epidemiology and Program Evaluation Submit a Data Request: https://www.ruhealth.org/public-health/epidemiology-program-evaluation



Riverside University HEALTH SYSTEM Public Health